



Magnutom-5000 Cut to the Point

Automotive cutting: **18 cuts in 25 minutes**

18 sections in a crankshaft would normally take one hour. But not anymore. With the use of Magnutom-5000, our engineers reduced that time by **more than 50%** and completed a sectioning sequence of 18 cuts in just 25 minutes. Imagine the amount of time saved when you implement this for hundreds – or even thousands – of sections.

Cut the cost. Cut the time. Make the cut

Time is money. It is really very simple, and if you agree, then let us take you for a stroll and reveal the secrets behind our **most timesaving** cut-off machine in Struers' 143-year history. Let's cut to the point.



Get the cut right the first time with simulator

As the only cut-off machine in its field, Magnutom-5000 can map out the most complex of section sequences and then simulate all individual sections for you to correct or validate. No time or materials are wasted on trial sections.

Save consumables

with automatic rpm-compensation

Magnutom-5000 adapts its speed automatically via rpm-optimization as the cut-off wheel wears down. This means 30% more sections per cut-off wheel can be produced in certain situations by using Struers' specialized consumables.

Re-clamping superseded

by automated rotary table

A section is only as accurate as the quality of the clamping. The Magnutom-5000 is the largest machine in its field with an automated rotary table. This means no time wasted re-clamping.

Ensure accurate reproducibility with intuitive programming


With the intuitive programming built into the Magnutom-5000, you can reproduce sections with the same accuracy hundreds – or even thousands – of times.


All inclusive

Magnutom-5000 includes all aspects of the section process in one machine – cut-off machine, filtration/cooling, cut off wheels and clamping.



/ 3 /





Let's go into details

Take a stroll around Magnutom-5000 and discover some of the innovative features that can save you both time and money.

Built for large workpieces

Magnutom-5000 is specially built for large workpieces such as crankshafts, gears, and CV joints. The spacious 1000 mm wide cutting chamber and sliding front door that opens wide even make it possible to use a forklift or crane to load heavy samples.

Powerful motor for parallel cuts

The motor in Magnutom-5000 is so power-

ful that you can install two cut-off wheels


and make parallel sections.

Make a wide range of cuts

variety of sectioning possibilities.

Thinner cut-off wheels for accuracy

With the right clamping method, you can use thinner cut-off wheels and section closer to the area of interest, saving you expensive grinding time and reducing the risk of burning the surface of the sample.



Magnutom-5000 allows a 4-axis positioning of the cut-off wheel, which enables a large

Never again short on uptime

Maximum uptime requires daily maintenance, and with Magnutom-5000 this has never been easier. Improved waterflow and a steeper slant in the chamber make it easy to wash away dirt. The central greasing system keeps the machine going, and with a thorough lifetime test performed, you can rest assured that your machine can withstand 24/7 cutting.



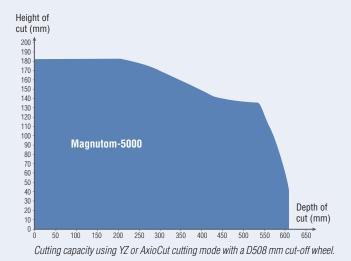
START SAVING TIME TODAY Do you want to know how you can optimize sectioning in your industry with Magnutom-5000?

Faster programming with icon-based user interface.

| 7 |

User-friendly joystick enables fast and easy programming.

CUTTING CAPACITY



Subject		Specification
		Metric / Imperial
Cutting capacity (max) Magnutom-5000		ø190 mm / 7.4"
		190 x 254 mm / 7.4 x 10" and 184 x 400 mm / 7.2 x 15.7"
		114 x 618 mm / 4.5 x 24.3"
PHYSICAL SPECIFICATIONS		
Cutting motor	Cutting power (S1)	11 kW / 14.7 HP
	Cutting power (S3)	16 kW / 21.5 HP
Cut-off wheels for Magnutom-5000	Max. diameter x Thickness x Centre-hole	508 x 3.5 x 32 mm / 20 x 0.13 x 1.26"
	Rotational speed (at rated load)	1000-2400 rpm
Positioning & Feed	Positioning range (of cut-off wheel)	Y= 395 mm / 15.55", Z= 214 mm / 8.43"
Cutting table		
Fixed cutting table, (YZ)	Width x Depth	751x781 mm / 29.57 x 30.7"
X-table (XYZ)	Width x Depth (max.)	524x781 mm / 20.63 x 30.7"
R-table (XYZR)	Diameter	533 mm / 21.0"
X-table stroke range		370 mm / 14.6"
T-slots, bi-directional		12 mm / 0.48"
Dimensions and weight	Width	1758 mm / 5' 9"
	Depth	1463 mm / 4' 9"
	Height	1882 mm / 6' 2"
	Weight	2400 kg / 5291 lbs
Cutting chamber	Width	1000 mm / 3' 3"
	Depth	1206 mm / 3' 11"
	Height	918 mm / 3' 0"

Magnutom-5000 is CE labelled in conformity with relevant EU directives. Struers' products are subject to constant product development. Therefore, we reserve the right to introduce changes in our products without notice.

MODELS

Magnutom-5000 YZ (2 axes)	Magnutom-5000 XYZ (3 axes)	Magnutom-5000 XYZR (4 axes)
Intuitive icon-based programming	Intuitive icon-based programming	Intuitive icon-based programming
Simulator function (patent pending)	Simulator function (patent pending)	Simulator function (patent pending)
AxioWash automatic cleaning	AxioWash automatic cleaning	AxioWash automatic cleaning
Laser light	Laser light	Laser light
ExciCut for very hard materials	ExciCut for very hard materials	ExciCut for very hard materials
Optifeed – intelligent feed control	Optifeed – intelligent feed control	Optifeed – intelligent feed control
Cut-off wheel database	Cut-off wheel database	Cut-off wheel database
	Automatic RPM optimization on Struers cut-off wheels	Automatic RPM optimization on Struers cut-off wheels
Fixed table	Automatic X-,Y-movement	Automatic X-,Y-movement
		Automatic rotary movement

CUT-OFF WHEELS

characteristic 3D surface.

toughest applications.

MACHINE ACCESSORIES

For maximum utilization of Magnutom-5000 a wide range of extensions and accessories is available.

- Demister Centrifugal separator. Removes coolant mist.
- Signaling light. Colored light displays machine status.
- Extension Tunnel for sectioning long workpieces.
- Cutting table platform for elevation of the workpieces which increases clamping options.
- Working table with rollers for convenient handling
- of large and bulky workpieces.

CLAMPING TOOLS

A complete range of clamping tools is available for regular and irregular workpieces. e.g.:

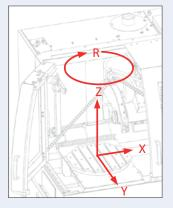
- Quick clamping tools (left/right)
- Base plate clamping tools (left/right)
- Vertical clamping tools
- Chain spanner
- XL quick clamping tools
- Optional jaws for Quick clamping tools
- · Support blocks with optional crowns

For more information about Struers' clamping tools, please see the brochure Reliable clamping of any workpiece.

Clamping Tools



START SAVING TIME TODAY Do you want to know how you can optimize sectioning in your industry with Magnutom-5000?



Struers' cut-off wheels are designed for Struers' machines and cover the full range of materials that are met in materialographic applications. All Struers abrasive bakelite wheels have built-in compensation to changing wear characteristics. Magnutom-5000 can be used with cut-off wheels diameter 350-508 mm (14"-20"), e.g.:

 Abrasive bakelite wheels with alumina or SiC grains, and a choice of fiber-reinforcement. Get smooth, reliable, burn-free surfaces for most metals and alloys.


 Hexagonal abrasive bakelite wheels with alumina grains. Improve cooling with the

 Premium abrasive bakelite wheels with hard, self-sharpening grains. Increase the number of cuts or cutting speed with the spiral-shaped, slim wheels.

• Diamond and CBN wheels with the hardest abrasives. Get reliable, repeatable results in the

For more information about Struers' Cut-off Wheels, please see the brochure Cut-off Wheels.







Struers ApS

Pederstrupvej 84 DK-2750 Ballerup, Denmark

Phone +45 44 600 800 Fax +45 44 600 801 struers@struers.dk www.struers.com

SINGAPORE

Struers Singapore 627A Aljunied Road, #07-08 BizTech Centre Singapore 389842 Phone +65 6299 2268 Fax +65 6299 2661 struers.sg@struers.dk

SPAIN

Struers España Camino Cerro de los Gamos 1 Building 1 - Pozuelo de Alarcón CP 28224 Madrid Teléfono +34 917 901 204 Fax +34 917 901 112 struers.es@struers.es

FINLAND Struers ApS, Suomi Hietalahdenranta 13 00180 Helsinki Puhelin +358 (0)207 919 430 Faksi +358 (0)207 919 431 finland@struers.fi

SWEDEN Struers Sverige Box 20038 Telefon +46 (0)8 447 53 90 Telefax +46 (0)8 447 53 99 info@struers se

UNITED KINGDOM Struers Ltd.

Unit 11 Evolution @ AMP Unit 11 Evolution @ AMP Whittle Way, Catcliffe Rotherham S60 5BL Tel. +44 0845 604 6664 Fax +44 0845 604 6651 info@struers.co.uk

USA

Struers Inc. 24766 Detroit Road Westlake, OH 44145-1598 Phone +1 440 871 0071 Fax +1 440 871 8188 info@struers.com

AUSTRALIA & NEW ZEALAND Struers Australia 27 Mayneview Street Milton QLD 4064

Australia Phone +61 7 3512 9600 Fax +61 7 3369 8200 info.au@struers.dk

BELGIUM (Wallonie) Struers S.A.S. 370, rue du Marché Rollay

770, rue du Marche Rollay F- 94507 Champigny sur Marne Cedex Téléphone +33 1 5509 1430 Télécopie +33 1 5509 1449 struers@struers.fr

BELGIUM (Flanders) Struers GmbH Nederland Zomerdijk 34 A 3143 CT Maassluis Telefoon +31 (10) 599 7209 Fax +31 (10) 5997201 netherlands@struers de

CANADA Struers Ltd.

7275 West Credit Avenue Mississauga, Ontario L5N 5M9 Phone +1 905-814-8855 Fax +1 905-814-1440 info@struers.com

CHINA

Struers Ltd. Nuers Eu. No. 1696 Zhang Heng Road Zhang Jiang Hi-Tech Park Shanghai 201203, P.R. China Phone +86 (21) 6035 3900 struers@struers.cn

CZECH REPUBLIC & SLOVAKIA Struers GmbH Organizační složka vědeckotechnický park Přílepská 1920, CZ-252 63 Roztoky u Prahy Phone +420 233 312 625 czechrepublic@struers.de slovakia@struers.de

GERMANY Struers GmbH

Carl-Friedrich-Benz-Straße 5 D- 47877 Willich Telefon +49 (0) 2154 486-0 Fax +49 (0) 2154 486-222 verkauf@struers.de

FRANCE Struers S.A.S. 370, rue du Marché Rollay F-94507 Champigny sur Marne Cedex Téléphone +33 1 5509 1430 Télécopie +33 1 5509 1449 struers@struers.fr

HUNGARY

Struers GmbH Magyarországi Fióktelepe 2040 Budaörs Szabadság utca 117 Phone +36 2380 6090 Fax +36 2380 6091 Email: hungary@struers.de

IRELAND Struers Ltd.

Unit 11 Evolution@ AMP Whittle Way, Catcliffe Rotherham S60 5BL Tel. +44 0845 604 6664 Fax +44 0845 604 6651 info@struers.co.uk

ITALY

Struers Italia Via Monte Grappa 80/4 20020 Arese (MI) Tel. +39-02/38236281 Fax +39-02/38236274 struers.it@struers.it

JAPAN Marumoto Struers K.K. Takanawa Muse Bldg. 1F 3-14-13 Higashi-Gotanda, Tokyo 141-0022 Japan Phone +81 3 5488 6207 Fax +81 3 5488 6237

struers@struers.co.ip

Telefoon +31 (10) 599 7209 Fax +31 (10) 5997201 netherlands@struers.de NORWAY Struers ApS, Norge Sjøskogenveien 44C 1407 Vinterbro Telefon +47 970 94 285 info@struers.no

NETHERLANDS Struers GmbH Nederland

Zomerdijk 34 A 3143 CT Maassluis

AUSTRIA Struers GmbH Zweigniederlassung Österreich Betriebsgebiet Puch Nord 8 5412 Puch Telefon +43 6245 70567 Fax +43 6245 70567-78 austria@struers.de

POLAND Struers Sp. z o.o.

Oddział w Polsce ul. Jasnogórska 44 31-358 Krakóv Phone +48 12 661 20 60 Fax +48 12 626 01 46 poland@struers.de

ROMANIA Struers GmbH, Sucursala Bucuresti Str. Preciziei nr. 6R 062203 sector 6, Bucurest Phone +40 (31) 101 9548

romania@struers.de

SWITZERLAND

Struers GmbH Zweigniederlassung Schweiz Weissenbrunnenstraße 41 CH-8903 Birmensdorf Telefon +41 44 777 63 07 Fax +41 44 777 63 09 switzerland@struers.de

Ensuring Certainty

With offices and affiliates in 24 countries and a presence in more than 50 countries worldwide, Struers is the world's leading materialographic solution supplier. We are dedicated to enabling our customers to ensure certainty in all aspects of materialographic preparation and testing as well as material hardness testing - wherever they are in the world. Struers offers a complete range of equipment, consumables, service and training programmes – all supported by the most comprehensive knowledge base, global applications support and a certified global service set-up.

Learn more

Contact a Struers sales representative today or visit www.struers.com



Buy your consumables in Struers e-Shop! e-shop.struers.com